- User selectable window text
- Two warning levels
- Clear indication of increasing hazard
- Slave relays for further operations
- Robust and weatherproof



Door Entry Status Indicator Panel

The Status Indicator is a remote module lending itself to a wide variety of warning and alarm applications. The module provides two user selectable levels of alarm, each having varying audible tones with 'text selectable' illuminated window indications. The sounder may be muted at any time with the flashing LED indicators going constant but remaining lit until the alarm condition has cleared. Three relays are available for further repeater or control actions, these relays may be selected to reset with the sounder or remain on with the indicators.

Power Supply

10~30vDC 24v nominal Optional 115/230v AC (Deep box – D) Power – full alarm 120mA @24vDC Quiescent – 10mA

Alarm Signal

5 to 30v + DC

Inputs

4 inputs – 3 alarms and fault

Indicators

Long Life High Power LED's

Normal Two Green LEDs – ON (bottom window) turning off with any alarm Option – permanently OFF

Alarm 1

Single Red LED flashing (bottom window) Green LEDs – OFF Sounder – intermittent

Alarm 2

5 Red LEDs flashing (top window) Sounder – constant

Fault indicator

2 Amber LEDs (bottom window) Sounder – slow intermittent

Sounder Output

87dBs @ 1 metre Mutable or permanent isolate option

3 Relay Outputs Volt free – SPCO 3A/230vAC

Link option for reset or latched

Other

Instruction sheet C1285 Remote reset/mute contacts – N/O Sounder automatic 10 minute time out following each new event Manual test – indicators, sounder & relays Weight 0.45kg

Enclosure

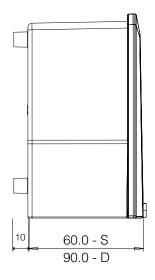
ABS flame retardant FR40 Lid Screws M4–SS Protection – IP64 (weather proof) Finish – Signal White RAL 9003 Entries – Rear 5–20mm Ø 2 slot knock–outs, Base – 20mm plug, sides, top, not specified

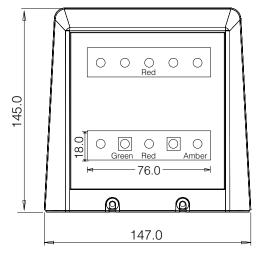
Mounting

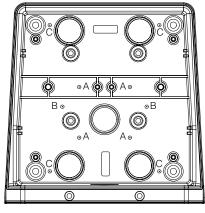
Stand offs – M4 or No.8 screws Drill at (C) when stand offs removed Conduit box – drill at (A) 4.5mm Surface mount box – drill at (B) 4.5mm



Door Entry Status Indicator Panel





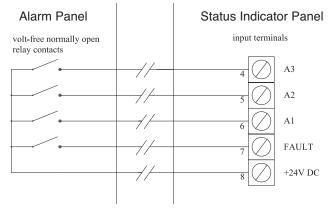


Cover Lid Removed

Window Text

Standard selection/customised/foreign C1263

			-			
		ALERT				NORMAL
		CAUTION				DO NOT ENTER
		STANDBY				DANGER
		LOW ALARM				CAUTION GAS
F A U L T		LOW ALARM		F A U L T		SAFE
	S A F E	LOW ALARM	S A F E			DANGER GAS
	-	-	-	-	,	
SAFE						WATER INGRESS
OVER RANGE GAS ALARM						LOW ALARM
HIGH GAS ALARM						HIGH ALARM
LOW GAS ALARM						HIGH TEMPERATURE
LOW OXYGEN						LOW TEMPERATURE
HAZARD						HIGH PRESSURE
WARNING						LOW PRESSURE
1						



Status inputs may be cross connected or ganged together as required typically 4, 5 & 6.

